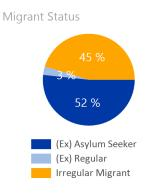
UN MIGRATION AVRR NL Statistics Sheet

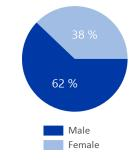
Trends past 4 Quarters



Q2 2024 Categories (% of Departures)



Departures by Sex

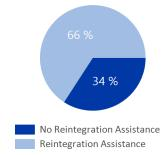


44 % 11 % 45 % COA Location Administrative Detention

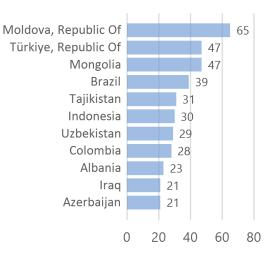
Type of Intake Location

Reintegration Assistance

Other



Top-10 Destination Countries/Areas Q2 202



Migrants with Health Concerns

